RS PRO R30 plus SC

Neutral white EAN 4007841 067762 Article number 067762









4000 K















36 years (Ø 4,5h / day)

ettings via App

4000K neutral white

high frequen sensor 360

max. 10 n

2 - 2000 l

IP40

Light source no exchangeable

exchangeable

Function description

Digital. Ingenious. Wirelessly adjustable via app, the digital RS PRO R30 plus SC sensor-switched light makes connected lighting incredibly easy. Easily started up, interconnected and adjusted in any chosen way via app, it comes with 4 lighting functions: basic light level, backlight, dimmable main light and emergency light. High-precision HF sensor (10 m reach). The opal diffuser bonnet ensures even light distribution. 23,7 W, 3019 lm., 420 x 55 mm. Emergency lighting operation is alternatively possible via connection to central battery systems.

Technical specifications

| Dimensions (Ø x H) | 420 x 55 mm |
|---|--|
| With lamp | Yes, STEINEL LED system |
| With motion detector | Yes |
| Manufacturer's Warranty | 5 years |
| Settings via | Bluetooth |
| With remote control | No |
| Version | Neutral white |
| PU1, EAN | 4007841067762 |
| Application, place | Indoors |
| Application, room | corridor / aisle, changing room, function room / ancillary room, kitchenette, stairwell, Indoors |
| Colour | white |
| includes sheet of self-adhesive numbers | No |
| Installation site | wall, ceiling |
| Installation | Wall, Ceiling, Surface wiring |

| Total product efficiency | 127 lm/W |
|--------------------------|--|
| Colour variation LED | SDCM3 |
| Lamp | LED cannot be replaced |
| Base | without |
| LED cooling system | Passive Thermo Control |
| Soft light start | Yes |
| Continuous light | selectable |
| Functions | Group parameterisation, Manual ON / ON-OFF, Neighbouring group function, Presence function, Backlight, Orientation light, Connection to central battery systems, Adjustable fade time when switching on and off, Free selection of the light value in a luminaire group, Encrypted communication, Motions sensor, Light sensor |
| Twilight setting | 2 – 2000 lx |
| Time setting | 5 s - 60 Min. |

RS PRO R30 plus SC

Neutral white EAN 4007841 067762 Article number 067762



Technical specifications

| Impact resistance | IK07 |
|---|---|
| IP-rating | IP40 |
| Protection class | II |
| Ambient temperature | -20 - 40 °C |
| Housing material | Plastic |
| Cover material | PC, opal |
| Mains power supply | 220 – 240 V / 50 – 60 Hz |
| Power consumption | 0,3 W |
| Mounting height max. | 4,00 m |
| HF-system | 5,8 GHz |
| Slave modeselectable | Yes |
| Detection | also through glass, wood and stud walls |
| Capability of masking out individual segments | Yes |
| Electronic scalability | Yes |
| Mechanical scalability | No |
| Reach, radial | Ø 10 m (79 m²) |
| Reach, tangential | Ø 10 m (79 m²) |
| Photo-cell controller | Yes |
| Transmitter power | < 1 mW |
| Luminous flux total product | 3019 lm |
| | |

| Basic light level function | Yes |
|--|-----------------------------|
| Basic light level function, detail | LED Backlight |
| Basic light level function time | 1-60 min |
| Main light adjustable | 0 - 100 % |
| Twilight setting TEACH | Yes |
| Interconnection | Yes |
| Type of interconnection | Master/master, Master/slave |
| Interconnection via | Bluetooth Mesh Connect |
| Lifetime LED according to IEC-62717 (L70) | 100000 |
| Lifetime LED according to IEC-62717 (L80) | 74000 |
| Lebensdauer LED nach IES TM-21 (L70) | 60000 |
| Lifetime LED according to IES TM-2 (L80) | 160000 |
| Fuse protection B10 | 46 |
| Fuse protection B16 | 74 |
| Fuse protection C10 | 77 |
| Fuse protection C16 | 122 |
| Basic light level function in per cent | 0 – 100 % |
| Output | 23,7 W |
| Colour Rendering Index CRI | = 82 |
| Photobiological safety in accordance with EN 62471 | RG1 |
| Starting current, maximum | 13 A |
| Angle of aperture | 160 ° |
| IP-rating, ceiling | IP40 |
| | |

Accessories

EAN 4007841 064143

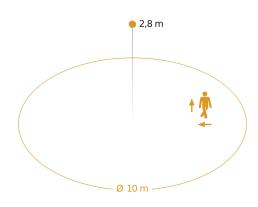
R-series emergency light module

RS PRO R30 plus SC

Neutral white EAN 4007841 067762 Article number 067762

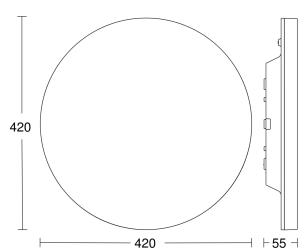


Detection Zone

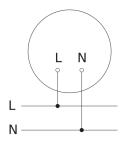


Possible mounting height: 2,00 m - 4,00 m Orange: radial and tangential

Dimension Drawing



Slave/wireless master interconnection circuit diagram



Master/master interconnection circuit diagram

